# Limited Term Pool Monthly Report

June 30, 2023



The Office of Financial Management manages the Limited Term Pool as if it were a Money Market Mutual Fund. This is a report that provides the monthly disclosures required by the rules that are in accordance with such funds.



Commonwealth of Kentucky Holly M. Johnson, Secretary, Finance and Administration Cabinet

# Limited Term Pool As of June 30, 2023

	<b>a</b> .	G	Effective	Final	D 1	Amortized					
Category of Investment / Issuer	Cusip	Coupon	Maturity	Maturity	Principal	Cost					
Financial Company Commercial Paper											
				_	0.00	0.00					
Certificate of Deposit											
Certificate of Deposit											
Government Agency Debt					0.00	0.00					
Fed Home Loan Disco Note	313384НТ9	0.00	2023-07-05	2023-07-05	200,000,000.00	199,947,194.00					
Fed Home Loan Disco Note	313384HV4	0.00	2023-07-07	2023-07-07	100,000,000.00	99,947,444.00					
Fed Home Loan Disco Note	313384JS9	0.00	2023-07-28	2023-07-28	100,000,000.00	99,660,417.00					
Fed Home Loan Disco Note	313384JZ3	0.00	2023-08-04	2023-08-04	250,000,000.00	248,914,223.00					
Fed Home Loan Disco Note	313384KC2	0.00	2023-08-07	2023-08-07	75,000,000.00	74,640,520.50					
Fed Home Loan Disco Note	313384KD0	0.00	2023-08-08	2023-08-08	100,000,000.00	99,525,000.00					
Fed Home Loan Disco Note	313384KP3	0.00	2023-08-18	2023-08-18	100,000,000.00	99,375,167.00					
Fed Home Loan Disco Note	313384LD9	0.00	2023-09-01	2023-09-01	70,000,000.00	69,421,333.10					
Fed Home Loan Disco Note	313384LH0	0.00	2023-09-05	2023-09-05	100,000,000.00	99,111,111.00					
Fed Home Loan Disco Note	313384LJ6	0.00	2023-09-06	2023-09-06	75,000,000.00	74,324,271.00					
Fed Home Loan Disco Note	313384LK3	0.00	2023-09-07	2023-09-07	125,000,000.00	123,834,687.50					
Fed Home Loan Disco Note	313384MQ9	0.00	2023-10-06	2023-10-06	71,000,000.00	70,040,711.19					
Fannie Mae Disco Note	313588HV0	0.00	2023-07-07	2023-07-07	75,000,000.00	74,961,999.75					
					1,441,000,000.00	1,433,704,079.04					
Investment Company											
Dreyfus Govt Fund	262006208	5.00	2023-07-03	2023-07-03	25,000,000.00	25,000,000.00					
Fidelity Govt Fund	31607A703	5.03	2023-07-03	2023-07-03	100,000,000.00	100,000,000.00					
Goldman Govt Fund	38141W273	5.02	2023-07-03	2023-07-03	100,000,000.00	100,000,000.00					
Federated Govt Fund	608919718	4.97	2023-07-03	2023-07-03	25,000,000.00	25,000,000.00					
Morgan Stanley Govt Fund	61747C707	5.02	2023-07-03	2023-07-03	150,000,000.00	150,000,000.00					
Invesco Govt Fund	825252885	5.05	2023-07-03	2023-07-03	100,000,000.00	100,000,000.00					
State Street Govt Fund	857492706	5.03	2023-07-03	2023-07-03	150,000,000.00	150,000,000.00					
Allspring Govt Fund	949921126	5.02	2023-07-03	2023-07-03	75,000,000.00	75,000,000.00					
					725,000,000.00	725,000,000.00					
Other Commercial Paper											
					0.00	0.00					
					0.00	0.00					
Government Agency Repurchase Agreement	21/4										
Scotia	N/A	5.08	2023-07-03	2023-07-03	131,908,373.51	131,908,373.51					
Cantor	N/A	5.10	2023-07-03	2023-07-03	131,908,373.51	131,908,373.51					
					263,816,747.03	263,816,747.03					
Other Municipal Debt	NI/A				0.00	0.00					
Inter-Pool Borrowings	N/A			_	0.00	0.00					
					0.00	0.00					
Treasury Debt	0127063227	0.00	2022 00 02	2022 00 02	75 000 000 00	74 (74 701 00					
Treasury Bill	912796Y37	0.00	2023-08-03	2023-08-03	75,000,000.00	74,674,791.00					
Treasury Bill	912797GA9 912797GF8	0.00	2023-08-01	2023-08-01	75,000,000.00	74,709,939.75					
Treasury Bill	912797GF8 912797GG6	0.00	2023-08-08	2023-08-08	75,000,000.00	74,632,500.00					
Treasury Bill Treasury Bill	912797GG0 912797GV3	$\begin{array}{c} 0.00\\ 0.00\end{array}$	2023-08-15	2023-08-15	75,000,000.00	74,549,395.50					
Treasury Bill	9127970V3 912797HC4	0.00	2023-10-03 2023-10-24	2023-10-03 2023-10-24	100,000,000.00 75,000,000.00	98,680,567.00 73,774,986.00					
Treasury Diff	712/7/1104	0.00	2023-10-24	2023-10-24	475,000,000.00	471,022,179.25					
					+/5,000,000.00	7/1,022,1/7.23					

2,904,816,747.03 2,893,543,005.32

# LIMITED TERM POOL RATING AND SECTOR DISTRIBUTIONS As of June 30, 2023

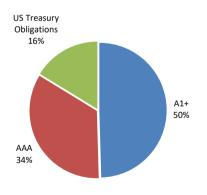
SECTOR DISTRIBUTION

## CREDIT RATING DISTRIBUTION

### Value of Total Short Term Ratings A1+ \$1,433,704,079.04 49.55% A1 \$0.00 0.00% Subtotal \$1,433,704,079.04 49.55% Long Term Ratings \$988,816,747.03 34.17% AAA 0.00% AA+ \$0.00 AA \$0.00 0.00% \$0.00 0.00% AA-A+ \$0.00 0.00% А \$0.00 0.00% A-\$0.00 0.00% 34.17% \$988,816,747.03 Subtotal US Treasury Obligations \$471,022,179.25 16.28% Grand Total \$2,893,543,005.32 100.00%

Book

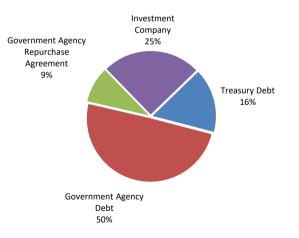
as %



#### Value of Total Treasury Debt \$471,022,179.25 16.28% Government Agency Debt \$1,433,704,079.04 49.55% Variable Rate Demand Note \$0.00 0.00% Other Municipal Debt \$0.00 0.00% Financial Company Commercial Paper \$0.00 0.00% Asset Backed Commercial Paper \$0.00 0.00% Other Commercial Paper \$0.00 0.00% Certificate of Deposit \$0.00 0.00% Structured Investment Vehicle Note \$0.00 0.00% \$0.00 0.00% Treasury Repurchase Agreement Government Agency Repurchase Agreement \$263,816,747.03 9.12% Insurance Company Funding Agreement \$0.00 0.00% \$725,000,000.00 Investment Company 25.06% Grand Total \$2,893,543,005.32 100.00%

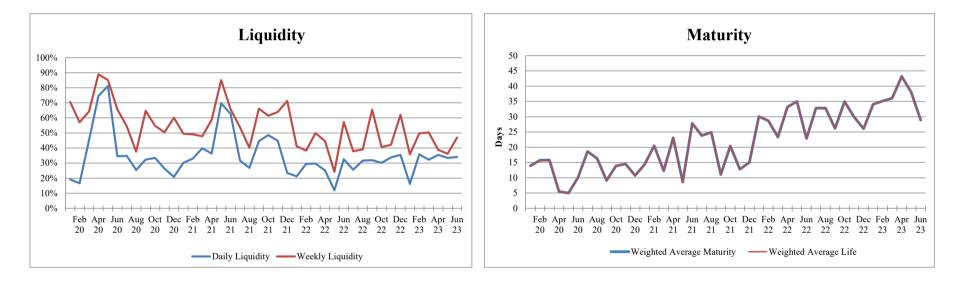
Book

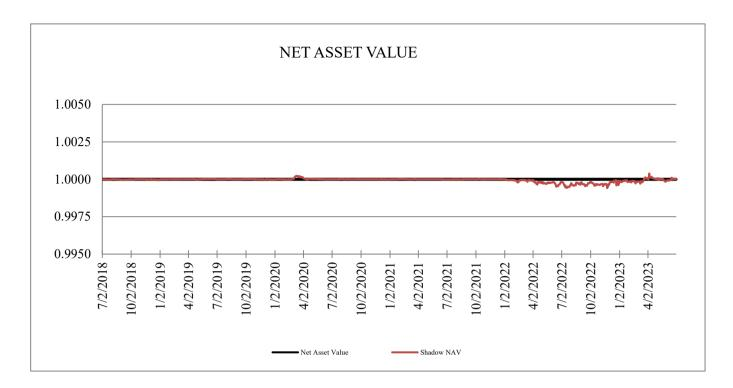
as %



# LIMITED TERM POOL LIQUIDITY AND MATURITY As of June 30, 2023

	6/30/2023	Last 3 Months	FYTD	YTD	1 Year	Since Inception
Weighted Average Maturity	28.88	36.71	33.17	35.90	33.17	24.81
Weighted Average Life	28.88	36.71	33.17	35.90	33.17	24.82
Daily Liquidity	34.04%	34.30%	31.32%	31.19%	31.32%	41.47%
Weekly Liquidity	46.95%	40.65%	45.44%	42.99%	45.44%	58.25%





If the divergence between the NAV and the Shadow NAV exceed 0.0025 the SIC will be notified.

If the divergence between the NAV and the Shadow NAV exceeds 0.005, the fund has "broken the buck".

To date, the maximimum divergence has been 0.000587